Experiment 8	Section
--------------	---------

Problem 8.1 Part a. Number of restaurants opened: Session 1, Round 1 9 Session 1, Round 2 7

Part b), c), and d).

Figure 8.4: Short-Run Supply and Demand-Session 1

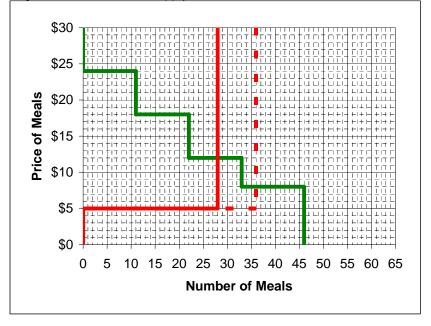


Table 8.7:	Competitive	Equilibrium	Predictions.	Session 1
10010 0.7.	Compound	Equilibrium	r rouionono,	00001011 1

	Mean Price	Number of Meals	Restaurants' Total Profit
Short-Run Competitive			
Equilibrium in First Round	\$8	36	-\$72.00
Short-Run Competitive			
Equilibrium in the Last Round	\$12	28	\$56.00
Long-Run Competitive			
Equilibrium	\$12	2 32	\$64.00

Table 8.8: Experimental Outcomes, Session 1

	Mean	Number of		Restaurants'	
	Price	Meals		Total Profits	
Session 1, First Round	\$11.08	3	33	\$20.75	
Session 2, Last Round	\$11.54	1	28	\$43.25	

8

6

Problem 8.4 Part a) Number of Restaurants: Session 2, Round 1 Session 2, Round 2 Part b)

With a \$3 sales tax, restaurants have a variable cost of \$8 per meal. Each restaurant that is open will want to supply 0 meals if the price is below \$8, and 4 meals if the price is greater than \$8.

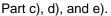
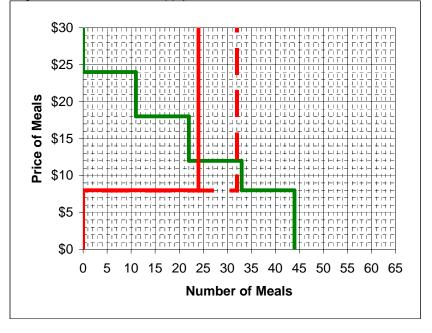


Figure 8.5: Short-Run Supply and Demand-Session 2



Problem 8.5

Table 8.9 Competitive Equilibrium Predictions, Session 2

		lean rice		Restaurants' Total Profits
Short-Run Competitive Equilibrium in First Rou	nd	\$12	32	-\$32.00
Short-Run Competitive Equilibrium in Last Rou Long-Run Competitive	nd	\$12	6	-\$24.00
Equilibrium		\$18	20	\$100.00
Problem 8.5, Part b)	m	ore than		
Problem 8.6, Part a) Table 8.10: Experimen		-	n 2 Restaurant	e'
			Total Profits	-
Session 2, Round 1	\$12.27	26	-\$49.00	
Session 2, Round 2	\$14.17	23	\$22.00	
Problem 8.6, Part b)	Y	es		